

ANADOLU EFES

INVESTOR PRESENTATION

March 2022

Forward-Looking Statements



presentation This may contain forward-looking statements concerning our future performance and should be considered as good faith estimates made by the Company. These forward-looking statements reflect management expectations and are based upon currently available data. Actual results are subject to future events and uncertainties, which could materially impact the Company's actual performance.







ANADOLU EFES AT A GLANCE



Regional Beverage Company With Leadership Positions



Serving

750 mn

Population

70+ Export

Countries

Anadolu Efes

Europe's **5***th

World's **9***th

Largest

Brewer

CCI

Among

Top **10** Largest

Coca-Cola Bottlers 116 mhl

Sales Volume**

7.0TL EBITDA**

39.3 bn TL

Sales Revenue**

4.3 bn TL

Free Cash Flow**

BEER OPERATIONS



6 countries

21 Breweries, **100**+ brands

53.5 mhl brewing capacity

37.9 mhl beer volume

Strong #1 or #2 positions

SOFT DRINK OPERATIONS





11 countries

29 Bottling plants

1.7 bn UC production capacity

~870 thousand sales points

1.4 bn UC sales volume

Strong #1 or #2 position




Integrating Governance and Growth

Superior Governance and Strategic Partnership









Broad Geographical and Business Diversification ANADOLU EFES



Vision, Mission & Values



OUR VISION:

Be the largest brewer from Adriatic to China by developing and owning social life and beer culture.

OUR MISSION:

We brew joy passionately and responsibly.

OUR VALUES:





AGILE







COLLOBRATIVE

ACCOUNTABLE

FAIR



Consistent Solid Growth with Growing Share in International




6%Volume Growth*

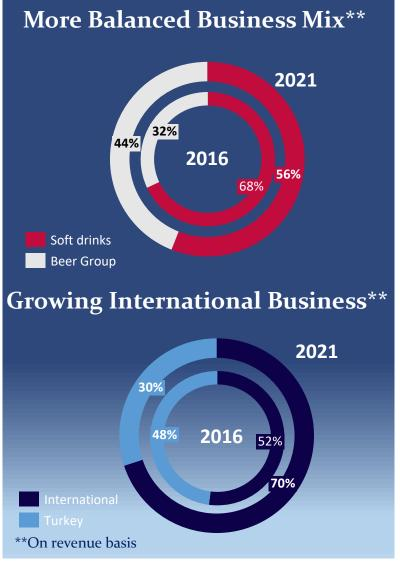
30%Revenue Growth*

32%EBITDA Growth*

33% FCF Growth*

* 2016-2021 CAGR Growth on AEFES Consolidated basis





Solid Investment Theme



Diversified business model including beer and soft drinks

Strong market positions across all operations

Significant potential in **demographics**

Prudent opex & capex management by internalizing **Zero-Based Spending** culture

Strategic Partnerships with World's leading FMCG companies; **AB InBev** & **TCCC**

Excellent brand portfolio including some of the world's best known brands and strong regional brands

Disciplined financial management

Proven track record of expansion & growth in emerging markets







BEER OPERATIONS



Strong Positions Across the Board



11 Breweries

RUSSIA

World's **6**th largest beer market

54 liters per capita

#1 Position

30% Market share

63% of Beer Volumes

2 Breweries





Beer market size of **6.3** mhl

33 liters per capita

#1 Position

47% Market share

6% of Beer Volumes

1 Brewery

MOLDOVA



Beer market size of **1.1** mhl

30 liters per capita

#1 Position

63% Market share

2% of Beer Volumes



3 Breweries





11 liters per capita

#1 Position

52% Market share

13% of Beer Volumes

3 Breweries

UKRAINE



Beer market size of 18 mhl

43 liters per capita

#2 Position

28% Market share

13% of Beer Volumes

1 Brewery

GEORGIA 👬



Beer market size of 1.2 mhl

33 liters per capita

#1 Position

42% Market share

3% of Beer Volumes

Product Portfolio Priorities

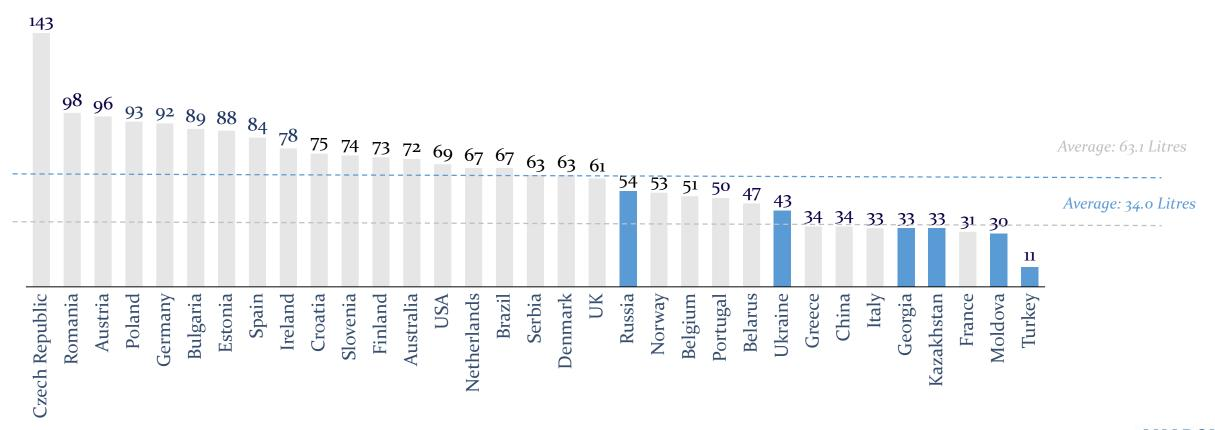




More Room for Growth with Lower Per Caps



Beer Consumption Per Capita in 2021 (in liters)²







Volumes outperforming pre-Covid period in FY2021...



Consolidated Volume

4Q

+13% reported +7% organic

FY

+12% reported +11% organic

Beer Operations

International



2021 Highlights

Russia

- Mid-to-high single growth in FY
- Value and volume leadership maintained
- Significant increase in rev/hl; price increases & premiumization
- Strong growth by global brands; led by Bud; contributing to topline
- Expanding portfolio: especially NA, #2 Player in the segment

Ukraine

- Low-teens decline in FY due to increased competitive pressures
- Global brands' volume growth of low-teens
- Expanding portfolio: NA, Cider, #2 Player in Cider segment







CIS



- CIS countries' volume up by mid-teens in FY
- **Kazakhstan** benefitted from eased restrictions
 - Efes Pilsener o% was launched
 - Flavoured Beer & New Category developed
 - Miller was the leader in Super Premium category
- Strong performance in all sales channels, particularly in on-trade in **Moldova**
 - Chisinau continued to grow
 - Solid growth recorded in Super Premium and Premium segment by Corona and Efes
- Market dynamics & economic development supported volumes in Georgia
 - Premium Brands; i.e. Lowenbrau, Efes,
 Staropramen recorded double-digit growth rates

Turkey

- **Turkey** total volume up by 5% in FY
 - Double-digit growth achieved in export volumes to China and MENA countries
 - Macroeconomic headwinds will be critical for 2022
- Bud has reached its highest market share
- Efes Özel Seri broke its own record in volume terms
- Innovation & Category Leadership by;
 - Efes Glutensiz
 - Efes Summer Blue
 - Efes Winter Blue









SOFT DRINKS



Strategic Priorities to Create Value





Accelerate "Quality" Growth

- Revenue Growth Management (RGM)
- Expand Sparkling & Stills
- Increase frequency and price mix
- Regional strategies and customized offerings



Be the Best in FMCG Execution

- Win at the Point of Sale
- Increase outlet coverage
- Right Execution Daily
- Use of advanced data analytics
- Excellent route to market capability



Win with Our People

- Integrated Talent Strategy
- Leadership Development
- High Performing Team
- Transformation to "OnePeople"
- Keep investing in our people



Digital for Industry Leadership

- Digital transformation
- Building an ecosystem of solutions and infrastructure based on digital capabilities



Win with Stakeholders

- Creating value for all the stakeholders and the planet
- Tracking sustainaility targets closely
- Transforming to a more sustainable business model



Soft Drinks 2021 Highlights

Volume Breakdown By Country*







- Volume growth of 16% in FY
 - All operations showed growth
- Turkey volume up 14%
 - Coca-Cola grew 15%
 - Sparkling category growth of 12%
 - Still category grew 22%
- International volume up 18% (15% organically**)
 - Pakistan up 17%; higher penetration,
 improved R-T-M and higher availability
 - Iraq up 3%, Kazakhstan up 15%





FINANCIAL OVERVIEW



ANADOLU

Solid Results from Top to Bottom



Anadolu Efes

NET REVENUE*

4Q

FY

+70.8%

+46.9%

EBITDA BNRI %

4Q

FY

17.2% 17.9% (-173 bps) (-119 bps)

NET INCOME

4Q

FY

-TL198 mn TL1,068 mn

FREE CASH FLOW

4Q

FY

TL15 mn (-TL 102 mn)

TL4,263 mn

(+TL 1,251 mn)

- Solid volume performance
- Price increases
- Premiumization
- RGM actions
- Discount management

- Gross margin pressure due to increase in raw material and commodity prices
- Increase in OpEx in 4Q relatively limited with savings in marketing expenses in Beer Group
- Accounting changes in OPEX in soft drinks

- Higher financial income supported by the net FX gain in soft drinks
- Losses from Anadolu Etap due to FX devaluation
- Increased tax expenses

- Strong cash generation;
 - Higher operational profitability
 - Tight WC management
 - Limited increase in capex/sales
- Net Debt to EBITDA (BNRI) \rightarrow 1.5x
- Net Debt (USD) / EBITDA (BNRI)
 (USD) → 1.0x



Financials



Anadolu Efes

4Q2021	Change	FY2021	Change
10,962	+70.8%	39,296	+46.9%
3,915	+61.9%	14,154	+42.3%
1,883	+55.1%	7,024	+37.8%
15	-102M	4,263	+1,251M
35.7%	-196 bps	36.0 %	-116 bps
17.2%	-173 bps	17.9%	-119 bps
	10,962 3,915 1,883 15	10,962 +70.8% 3,915 +61.9% 1,883 +55.1% 15 -102m 35.7% -196 bps	10,962 +70.8% 39,296 3,915 +61.9% 14,154 1,883 +55.1% 7,024 15 -102m 4,263 35.7% -196 bps 36.0%

Beer Group

mTL	4Q2021	Change	FY2021	Change
Sales Revenue	5,398	+66.9%	17,368	+40.6%
Gross Profit	1,980	+53.2%	6,435	+31.9%
EBITDA (BNRI)	975	+39.8%	2,357	+20.2%
Free Cash Flow	240	+133m	1,759	+965m
Gross Profit Margin %	36.7%	-326 bps	37.1 %	-244 bps
EBITDA Margin %	18.1%	-349 bps	13.6%	-231 bps



Profitability & Free Cash Flow Development

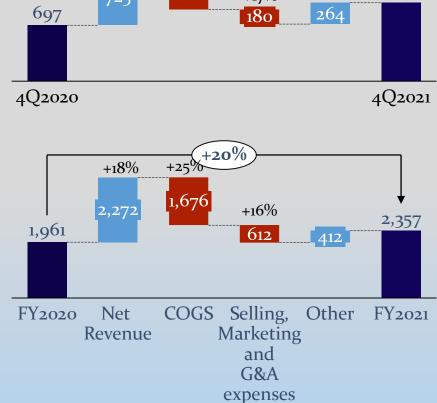
Beer Group

Strong cash
generation
fueled by higher
operating profit
& superior
working capital
management...

EBITDA (BNRI) Bridge
mTL

+22% +30% +40%

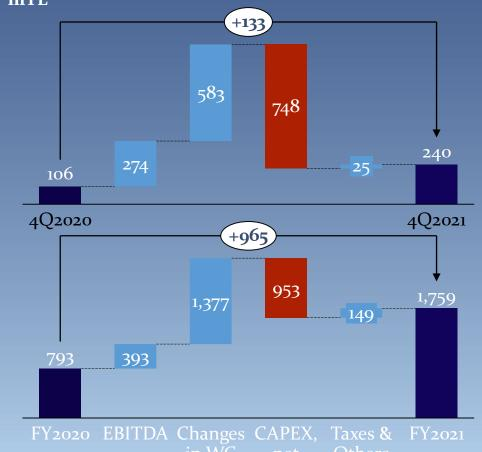
725 532 +17%
180 264



975



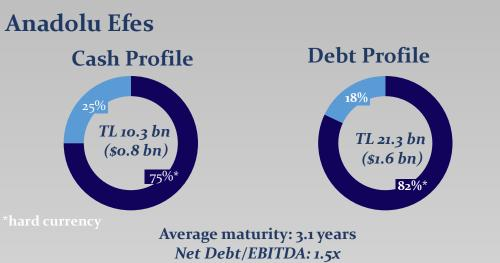






Balance Sheet & Risk Management

Healthy Leverage Ratios with extended maturities...



Net Debt (USD) / EBITDA (BNRI) (USD): 1.ox **Beer Group Cash Profile Debt Profile**



Beer Group Hedges:

Commodity:

Aluminum: 64%

PET/Resin: 95%

Barley: 82%

FX Exposure :

	FX Share in Beer Group)
	COGS + OPEX	Hedged
RU + UKR	29%	91%
TUR	6%	98%
CIS	3%	24%
<u>Total</u>	38%	87%



TL 6.1 bn

(\$0.5 bn)

94%*

Average maturity: 4 years *Net Debt/EBITDA: 2.5x* Net Debt (USD) / EBITDA (BNRI) (USD): 1.6x

TL 11.9 bn

(\$0.9 bn)



Financial Priorities for

2022



Profitability

Ensure necessary pricing to mitigate cost pressures

Ensure controlled OPEX increases through Zero-Based Budgeting

Balance Sheet Management

Maintain leverage ratios at healthy levels

Ensure dividend flow from operations

Risk Management

Manage FX and commodity price volatilities through hedges

Supplier base expansion and diversification to address supply chain bottlenecks

Free Cash Flow

Ensure strong Free Cash Flow generation through disciplined capex spending and tight working capital management







CAPITAL ALLOCATION PRIORITIES



Capital Allocation Priorities





Maintaining a healthy balance sheet by keeping Net Debt / EBITDA between 1.0x -2.0x



Leverage inorganic growth opportunities

Penetrate and expand into new geographies through exports





Maximizing shareholder value through dividends with high yield

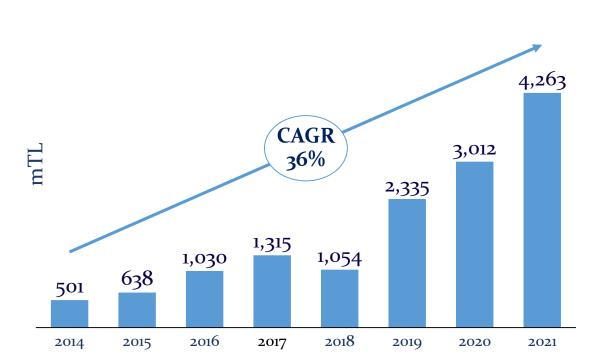




Sustainable Shareholder Return

Sustainable Free Cash Flow Generation

Anadolu Efes





Leading to High Dividend Yields*



Gross Dividend per Share (TL per 100 shares)







FY2022 OUTLOOK



FY2022 Outlook



	_		 _	_
V		ı	И	H
		1	 V .	1

SALES REVENUE

FX-Neutral basis

EBITDA Margin

ANADOLU EFES

Mid-single digit growth (low-single digit on a proforma basis)

Low-thirties growth contributed by the price increases

Close to 100 bps decline

BEER GROUP

Mid-single digit decline

Mid-teens growth

Close to 100 bps decline

SOFT DRINKS GROUP

High-single-digit to low-teens growth (mid-single digit on a proforma basis)

Low-to-mid fourties growth

Flat to 100 bps contraction

CAPEX

As a percentage of sales high single digits on a consolidated basis

FREE CASH FLOW

Free Cash Flow remains strong on a consolidated basis; yet will be slightly lower than its 2021 level due to higher CAPEX spending in absolute terms as a result of year-on-year higher FX rates







SUSTAINABILITY



Our Commitments – Road to 2030

ESG PRIORITIES

Targeting Zero for the environment



Increasing our support for social impact



Getting Stronger through Diversity & Inclusion



GOALS

- Become carbon neutral in all our operations by 2030
- Become a certified **zero-waste** beer producer by 2030
- Continue to reduce plastic usage

• Our Focus Areas: Culture & art, local development & women empowerment, basketball, sustainable agriculture & farmer empowerment, start up ecosystem & young entrepreneurs

- Increase the representations of women in our organization from 30% to 51% by 2030
- Become certified in **gender equality** in all operations by 2023
- Implement gender equality programs to meet specific standards and ensure certification for gender equality





THANK YOU